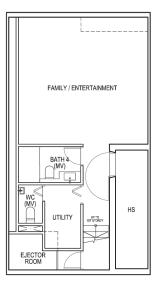
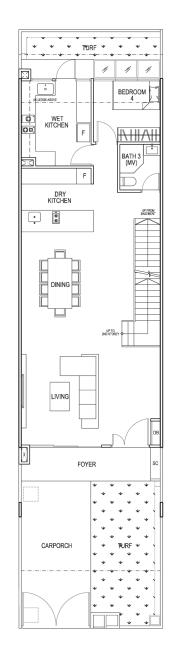
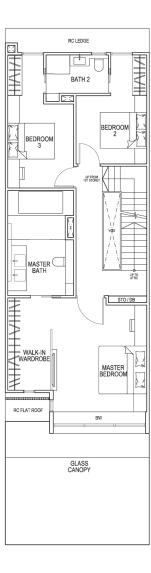
Intermediate Terrace Type A1

Land Area : 150.0 sq.m. / 1,614.6 sq.ft. Floor Area : 338 sq.m. / 3,638 sq.ft.











BASEMENT

1ST LEVEL





